

## HRL-1250-1 HEATLESS DESICCANT AIR DRYER **GENERAL ARRANGEMENT**

DRAWING NO. AT20-644

**TOLERANCES UNLESS** OTHERWISE SPECIFIED:

FRACTIONS =± 1/4 "

ANGLES  $=\pm$  3° INCHES = $\pm$  1/2 " REV. ECO.

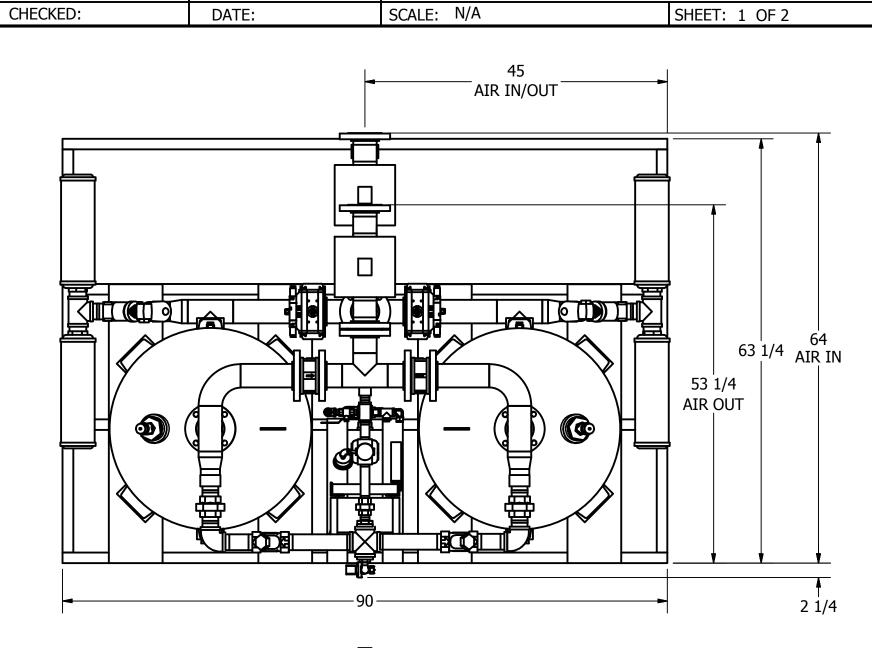
0807

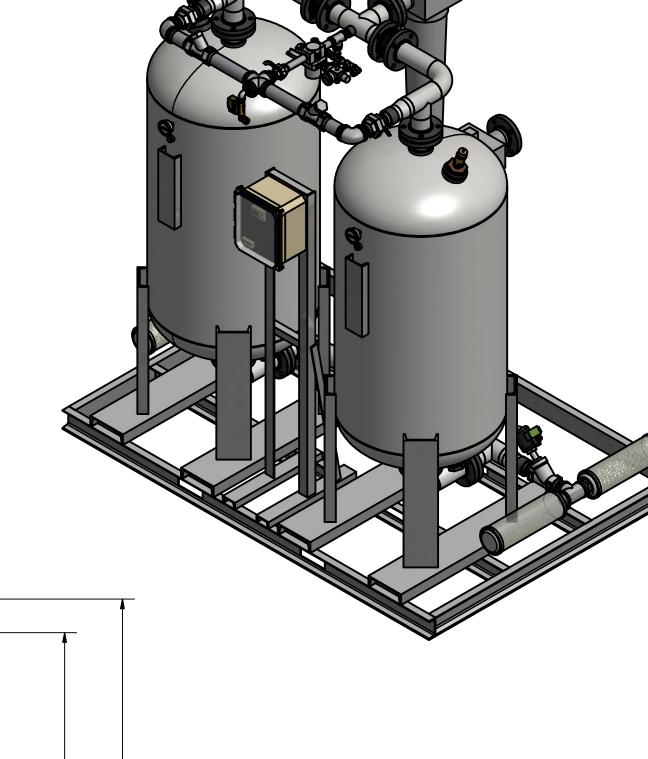
D

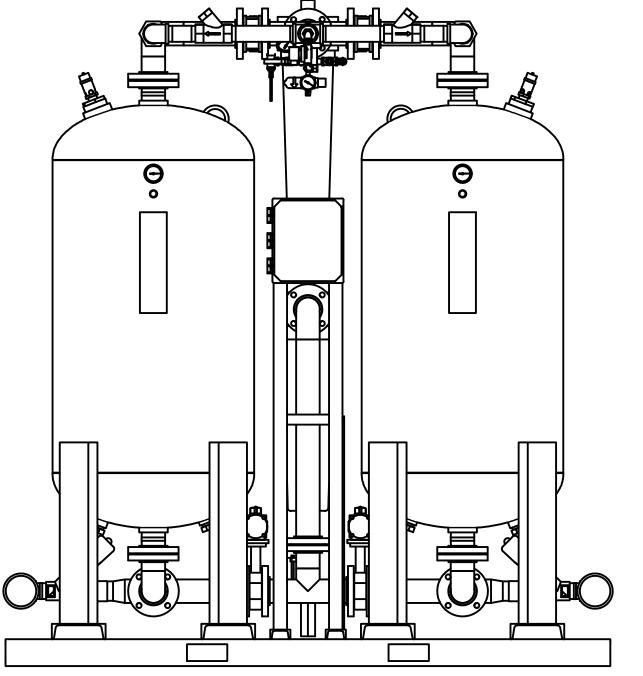
FINISH = 250

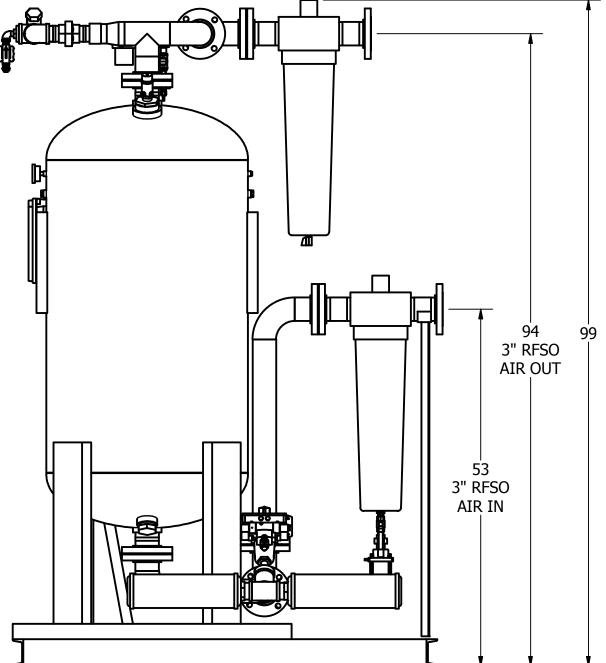
THE SPECIFICATIONS AND DRAWINGS DISCLOSED HEREIN ARE THE SOLE PROPERTY OF ALTEC AIR, AND SHALL NOT BE COPIED OR USED AS THE BASIS FOR SALE OR MANUFACTURE WITHOUT EXPRESS WRITTEN PERMISSION.

REVISION LOG		
DESCRIPTION	DATE	APPROVED
REPLACED PLATE WITH C-CHANNEL	1/7/2019	WS









PRELIMIMARY



DATE:

CHECKED:

## HRL-1250-1 HEATLESS DESICCANT AIR DRYER **GENERAL ARRANGEMENT**

SHEET: 2 OF 2

DRAWING NO. AT20-644

**TOLERANCES UNLESS** OTHERWISE SPECIFIED:

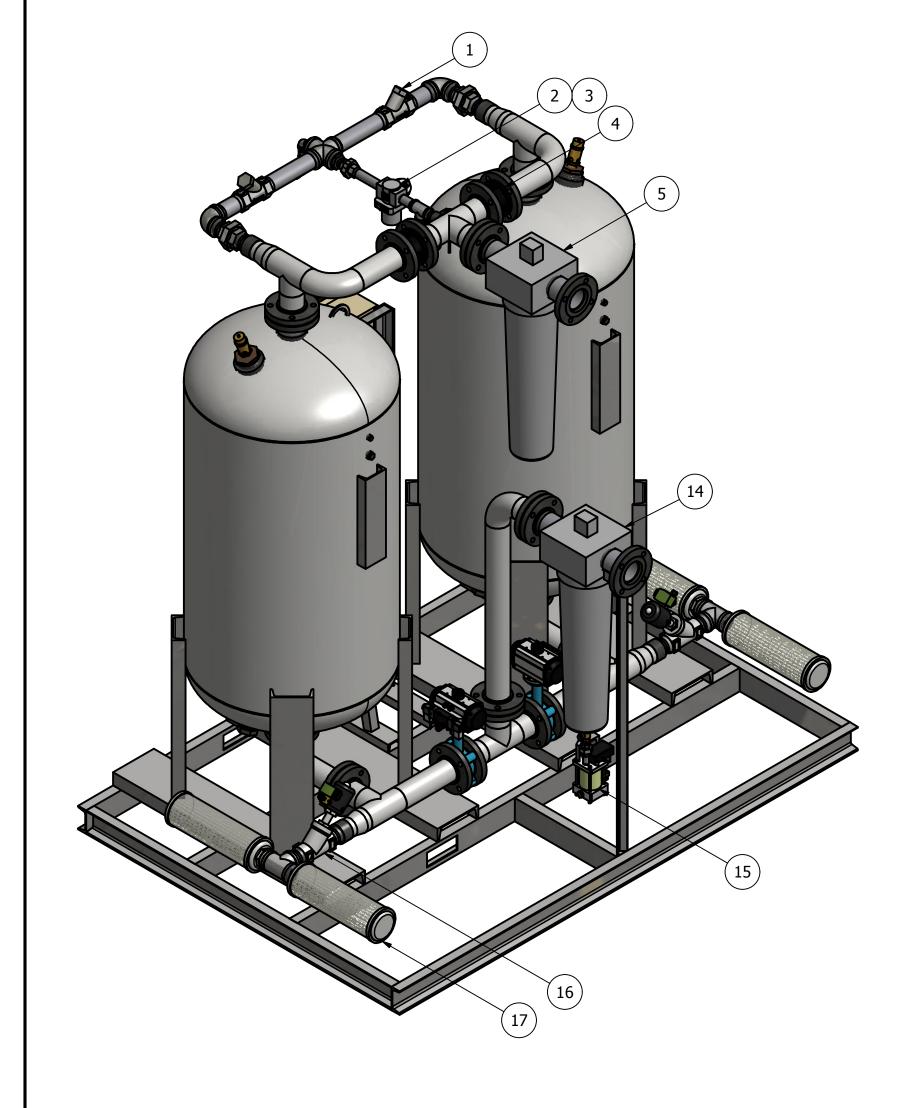
FRACTIONS =± 1/4 " ANGLES  $=\pm$  3°

> INCHES = $\pm$  1/2 " FINISH = 250

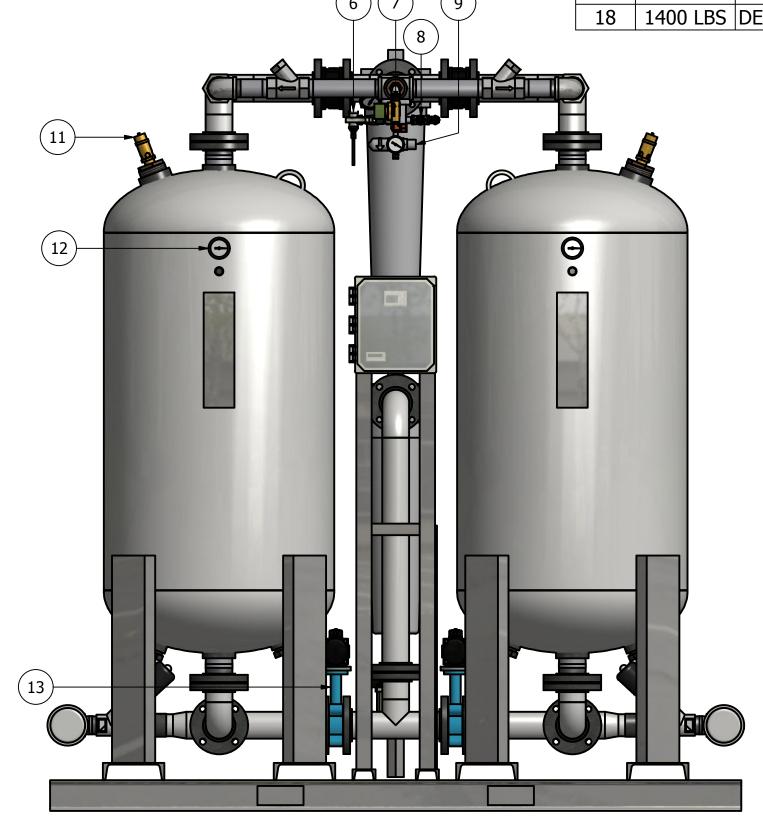
THE SPECIFICATIONS AND DRAWINGS DISCLOSED HEREIN ARE THE SOLE PROPERTY OF ALTEC AIR, AND SHALL NOT BE COPIED OR USED AS THE BASIS FOR SALE OR MANUFACTURE WITHOUT EXPRESS WRITTEN PERMISSION.

REVISION LOG DESCRIPTION REV. ECO. DATE APPROVED REPLACED PLATE WITH C-CHANNEL 1/7/2019 D 0807 WS

PARTS LIST			
ITEM	QTY	DESCRIPTION	
1	2	CHECK VALVE, PURGE	
2	1	PRESSURE REGULATOR, PURGE	
3	1	PRESSURE GAUGE, PURGE	
4	2	CHECK VALVE, OUTLET	
5	1	PARTICULATE AFTER-FILTER	
6	1	DEW POINT MONITOR (OPTIONAL)	
7	1	SOLENOID VALVE, REPRESS	
8	1	MOISTURE INDICATOR	
9	1	PRESSURE REGULATOR, CONTROL	
10	1	PRESSURE GAUGE, CONTROL	
11	2	RELIEF VALVE, TANK	
12	2	PRESSURE GAUGE, TANK	
13	2	BUTTERFLY VALVE, INLET	
14	1	COALESCER PRE-FILTER	
15	1	ZERO LOSS DRAIN	
16	2	ANGLE BODY VALVE, EXHAUST	
17	4	MUFFLER, EXHAUST	
18	1400 LBS	DESICCANT	



SCALE: N/A



PRELIMIMARY